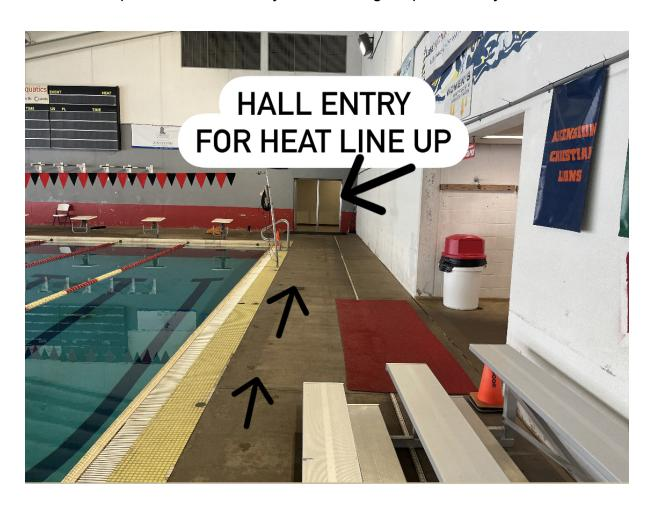
Seating Layouts for Swim Meets

- ATHLETES / TEAMS: bleacher assignments are in the indoor pool area.
- SPECTATOR SEATING: have sections A,B,C,D,E,F,G,H,I,J for all competitions. ** Unless otherwise noted **
- Sections K-O is an Athlete & Spectator seating area where tents and chairs can be set up.
- VIEWING AREA (Section P) is a "walk up / walk away" spectator viewing area for watching single heats.





Coaches / Meet Admin / Athletes only- along female locker room side

- Swimmer seating is in the indoor bleachers.
- Swimmers will walk from the indoor team assigned bleacher area through this section to the <u>queuing area</u> in the hallway to line up in their heats.
- Athletes check in/line up in the back hallway and do not go report directly to the blocks from the pool deck.



Team Assigned Seating for Athletes: Sections W,X,Y,Z and 1-7 IN THE INSIDE POOL AREA *sometimes Sections A/B- see spectator sections below










SPECTATOR VIEWING

Standing Area- Section P. For rotation in and out to watch athletes in current race only



Zones A/B- Spectator Seating or Assigned Team Area for Athletes

**TBD at each meet- check Team Assignments



Zones C/D



Zones E/F



Zones G/H *this may be used for assigned Team/Athlete seating for larger meets



Zones I/J *this may be used for assigned Team/Athlete seating for larger meets



Spectator + Athletes Seating/ Tent Set up is permitted in this area.

Zones K/L/M/N

Athletes will enter the back hallway queuing area from the indoor pool deck, locker room side doors to line up for their heats.

